

## Bertelsmann Annual Results

**Investor Conference Call** 

March 26, 2019 Bernd Hirsch, Member of the Executive Board and CFO of Bertelsmann

# Bertelsmann FY 2018 – **Highlights and key topics**

#### Strong operating performance in 2018

**Revenues up** by 2.8 percent to €17.7bn, **organic growth** of 2.7 percent

Operating EBITDA of €2,586m once again at a high level, EBITDA margin of 14.6 percent

**Group profit** of €1.1bn, again exceeds €1bn

Revenue share of digital activities increased to 49 percent

#### Further progress with strategic priorities improves business profile and growth characteristics

#### Strengthening the core:

Further development of core businesses, CRM activities combined into new company Majorel

#### **Digital transformation:**

Expansion of VoD-offerings, ebooks and audiobooks, services for digital businesses and customers

#### **Growth platforms:**

Relevant markets are sizeable with significant growth opportunities, and exhibit structural tailwind from digitization e.g. for VoD, drama production, music streaming, e-commerce, financial services, online learning

#### **Growth regions:**

Bertelsmann Investments made 61 new and follow-on investments, funds hold shares in 189 companies end of 2018; proven track record with successful exits

#### Sound financial position

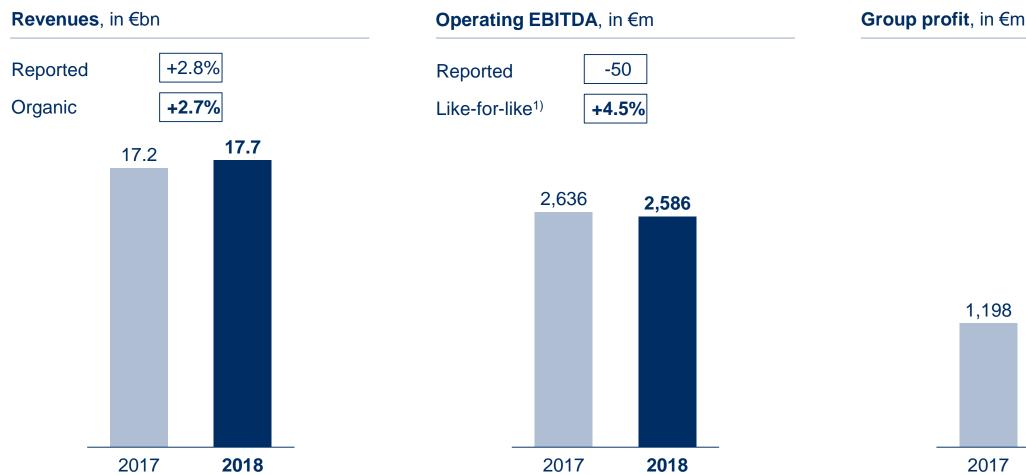
Leverage factor at 2.7x due to acquisition of OnCourse Learning in Q4; actual LF stands at 2.5x in line with target, considering already signed divestments

**Solid equity ratio** of 39 percent, **High cash conversion rate** of 91 percent, close to previous year's level **Strong liquidity** and substantial reserves, extension of debt maturities in 2018, no material financing needs until 2020

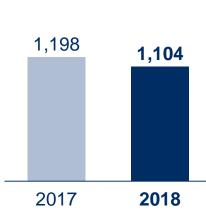
**Commitment** to prudent financial policy

Further strategic progress into a faster-growing, more digital, more international and diversified group

### Group key figures – High organic revenue growth, Operating EBITDA increased by 4.5 percent on a comparable basis, Group profit again above €1bn



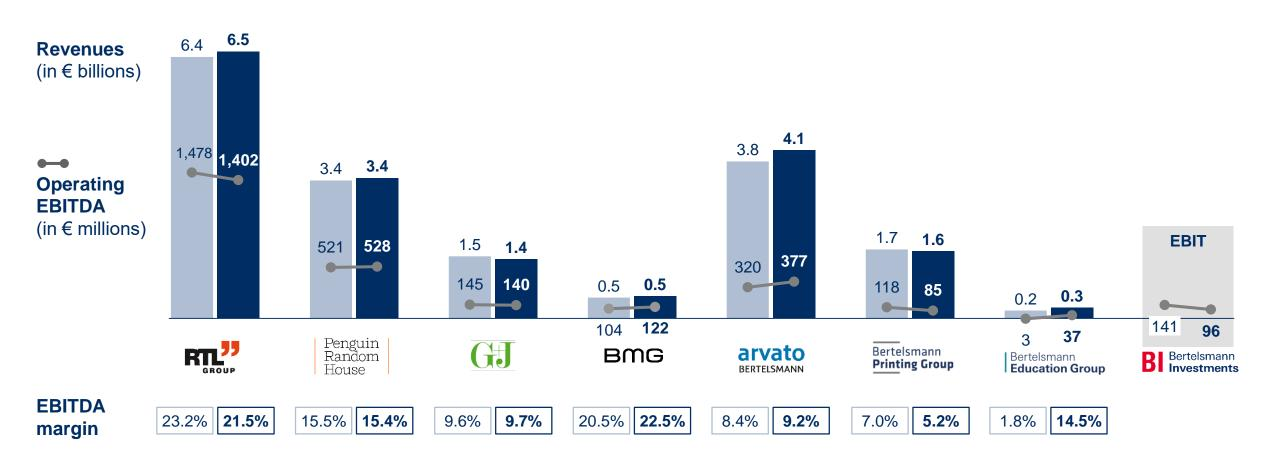




<sup>1)</sup> Before exchange rates effects, portfolio effects and gains from major real estate disposals in financial year 2017.

# Divisions 2018 – Significant operating EBITDA increase at Arvato, Education Group and BMG; earnings decline at RTL Group due to real estate disposals in previous year

Continuing operations



2018


# Group profit – Slightly below FY 2017 due to high gains from disposal of buildings in previous year, higher impact from restructuring, but lower tax expense

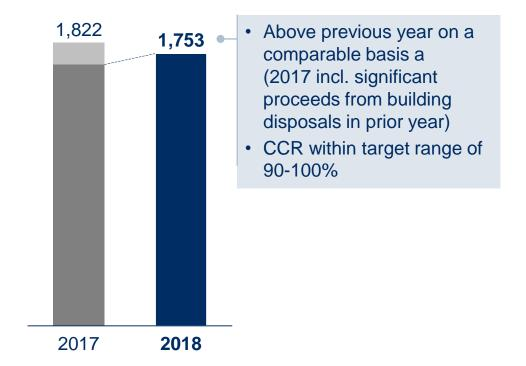
in € millions	2017	2018	Change	Comment
Operating EBITDA	2,636	2,586	-50	High gains from disposal of buildings in previous year
Depreciation and amortization	-657	-670	-13	
Restructuring/other adjustments	-176	-278	-102	Higher restructuring and transaction costs primarily due to CRM e.g. carve-out
Impairments/reversals	-104	-181	-77	2018 primarily Goodwill-Impairments StyleHaul, G+J International
Capital gains/losses and FV remeasurements	197	163	-34	Positive net contribution, but below previous year primarily due to Bertelsmann Investments
∑ Special items	-83	-296	-213	
EBIT	1,896	1,620	-276	
Financial result	-219	-216	+3	
Income taxes	-472	-301	+171	Lower burden primarily due to impact of US tax reform and valuation of deferred tax assets
Earnings after taxes from discontinued operations	-7	1	+8	
Group profit	1,198	1,104	-94	

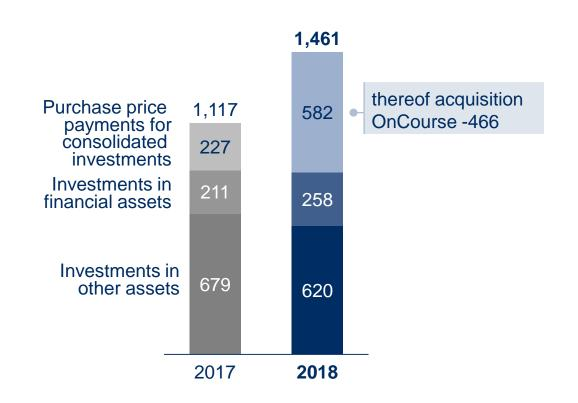
# Further Group key figures – Operating free cash flow on a comparable basis above previous year; increase of total investments due to OnCourse, but CAPEX lower

#### **Operating Free Cash Flow**, in € millions

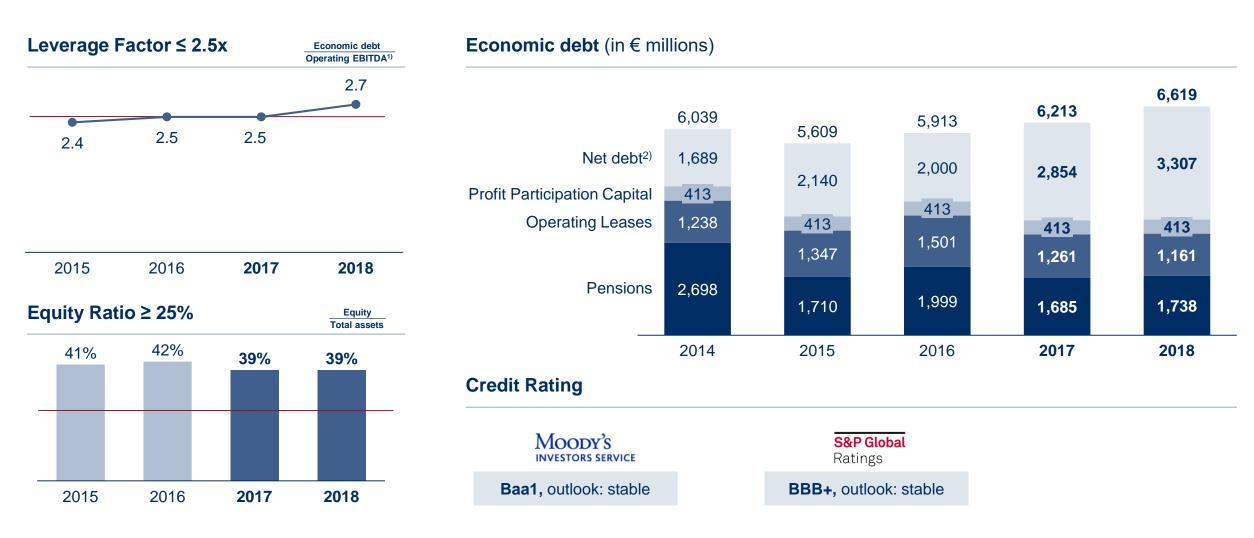
**Total investments**, in € millions







# Financial status – Leverage Factor slightly above target at year end, but well on track to be at limit at year end 2019




<sup>1)</sup> After modifications. 2) Less 50% par value of hybrid bonds.

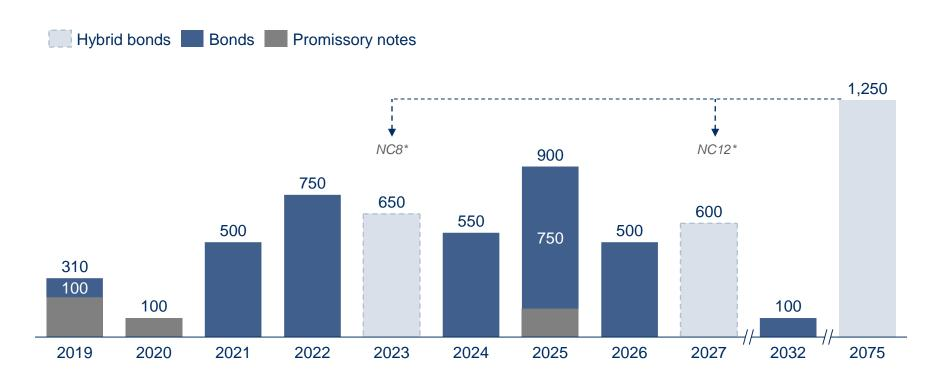
# Financial status – Sound financial position, maturity profile extended in 2018, no material financing needs until 2020

in € millions

#### Financing activities in FY 2018

- Redemption of €200m promissory note in June
- Placement of €750m bond, term 7 years, in September





<sup>\*</sup>For illustrative purposes only.

### Group strategy – **Strategic framework since 2012**

#### **Megatrends**



Digitization



New technologies



Global growth disparities



Demographic change



Health



Education

#### **Strategic priorities**

- Strengthening the core
- Digital transformation
- Growth platforms
- **Growth regions**

#### **Enablers**

- Creativity and innovation
- Cooperation
- Group projects
- HR strategy
- Corporate finance
- Strategic communication

#### **Target portfolio**

#### **Non-financial targets**

•	Growth businesses		Group
•	Digital businesses	>50%	revenue
•	Business outside Europe	~40%	share

COOL

More diversified portfolio

#### **Financial targets**

<ul> <li>Revenues</li> </ul>	€ZUDN
<ul> <li>Op. EBITDA (adj.)</li> </ul>	≥€3bn
<ul> <li>Group profit</li> </ul>	>€1bn

• Op. BVA >€0

 Leverage factor ≤2.5x

# Group strategy – **Highlights 2018**

1

#### Strengthening the core

Stable TV ad market positions overall



Outstanding publishing successes



Newly formed global CRM group



2

#### **Digital transformation**

Digital revenue growth<sup>1)</sup>



+32%



+17%



+16%



+9%

#### Technology agenda

- > Investment
- > Cooperations
- > Infrastructure
- > Re-skilling
- > Data

3

#### **Growth platforms**

Fremantle
Strong creative
output



#### BMG

Artist signings and chart successes



Bertelsmann
Education Group
Major
acquisition



Organic growth all platforms

+10%



#### **Growth regions**

Penguin Random

Expansion in Brazil, India and South East Asia (e.g. acquisition of Companhia das Letras)

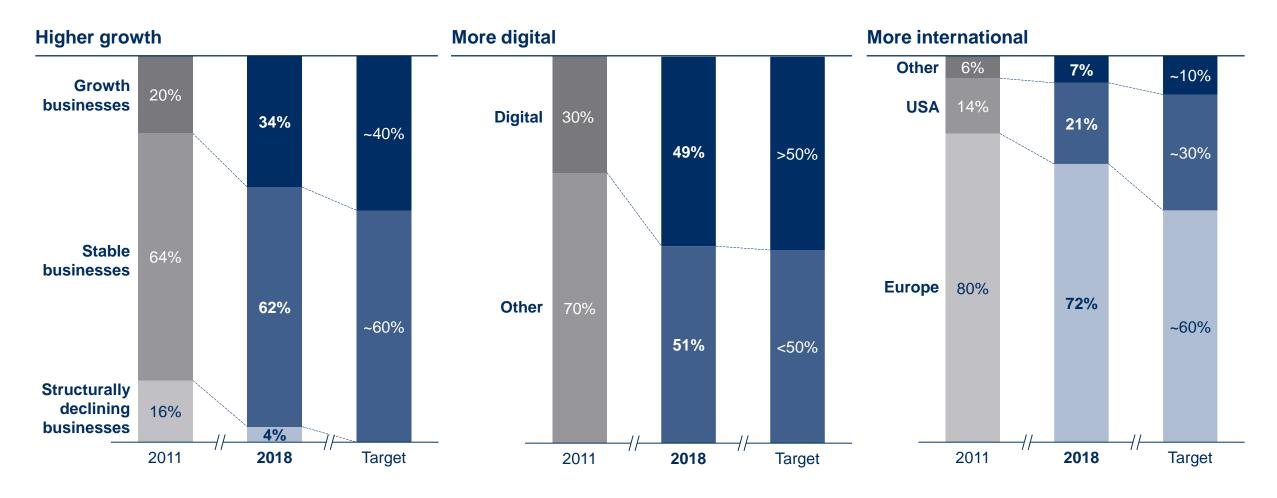
BI Bertelsmann Investments

Overall 61 new and follow-on investments, step-up to majority at Afferolab in Brazil

<sup>1)</sup> Growth p.a. 2011–2018, RTL Group 2012–2018

# Target portfolio – Higher growth, more digital, more international

Share of Group revenues in %



# Summary and outlook – **Group profile improved, further steps ahead**

## 2018

#### **Key developments**

- Improved organic growth
- Operating EBITDA on a like-for-like basis above prior year
- Group profit again above €1bn
- Further progress towards target portfolio

## 2019

#### Outlook

- Further improved growth profile, especially through organic expansion of existing growth platforms
- Moderate revenues increase
- Continued high operating profitability, strong increase due to IFRS-16-effect
- Group profit to remain in excess of €1bn

# Implementation of IFRS 16 as of Jan 1, 2019 – **Potential impact on Bertelsmann's financials**

#### **Composition Economic debt in € millions**

	FY 2018	FY 2017
Gross financial debt	5,337	4,919
Less cash and cash equivalents	(1,405)	(1,440)
Net financial debt	3,932	3,479
Less 50 percent of the par value of the hybrid bonds	(625)	(625)
Provisions for pensions	1,738	1,685
Profit participation capital	413	413
Net present value of operating leases	1,161	1,261
Economic debt	6,619	6,213
Expenses from operating leases in FY	€275m	

#### Potential impact on Bertelsmann in FY 2019

	Figures	IFRS 16 impact	Details
P&L	Operating EBITDA	×	<ul> <li>Depreciation charges and interest expense recorded instead of operating lease expense</li> <li>Positive effect of approx. €250m - €260m</li> </ul>
	Interest expense	×	<ul> <li>Recognition of interest expense on the lease liability</li> <li>Interest used to be implicitly included in IAS 17 operating lease expense until 2018</li> </ul>
Balance	Total Liabilities	<b>↑</b>	<ul> <li>Significant increase in liabilities due to initial recognition of lease liabilities of approx. €1.3bn</li> </ul>
	Total Assets	×	<ul> <li>Increase of approx. €1.2bn from initial recognition of right-of- use assets</li> </ul>
sheet	Equity	¥	<ul> <li>At transition, IFRS 16 allowed to capitalize rights of use assets at an amount lower than the lease liability (option exercised for individual real estate lease contracts); difference is adjusted against retained earnings</li> </ul>
Cash	Operating CF (Cash Flow Statement)	<b>&gt;</b>	Lease payments are no more presented in operating CF
Flow	Operating Free Cash Flow	<b>→</b>	No impact; lease payments remain included in internal Operating Free Cash Flow
Further	Leverage Factor	<b>→</b>	No impact, modifications amended in order to neutralize IFRS     16 related improvement of EBITDA
KPIs	Credit rating	<b>→</b>	No impact on rating and related metrics expected



## **Q&A-Session**

**Investor Conference Call** 

March 26, 2019
Bernd Hirsch, Member of the Executive Board and CFO of Bertelsmann

**BERTELSMANN**